

# Genetically-based trait variation within a foundation tree species influences a dominant bark lichen

## L.J. LAMIT<sup>a,b,\*</sup>, M.A. BOWKER<sup>a,1</sup>, L.M. HOLESKI<sup>c</sup>, R. Reese NÆSBORG<sup>a</sup>, S.C. WOOLEY<sup>d</sup>, M. ZINKGRAF<sup>a,b,e</sup>, R.L. LINDROTH<sup>c</sup>, T.G. WHITHAM<sup>a,b</sup>, C.A. GEHRING<sup>a,b</sup>

<sup>a</sup>Department of Biological Sciences, Northern Arizona University, P.O. Box 5640 Flagstaff, AZ 86011-5640, USA <sup>b</sup>Merriam-Powell Centre for Environmental Research, Northern Arizona University, Flagstaff, AZ 86011, USA <sup>c</sup>Department of Entomology, University of Wisconsin, Madison, WI 53706, USA <sup>d</sup>Department of Biological Sciences, California State University Stanislaus, Turlock, CA 95382, USA

<sup>e</sup>Environmental Genetics and Genomics Laboratory, Northern Arizona University, Flagstaff, AZ 86011, USA

#### ARTICLE INFO

Article history:

Received 28 February 2010 Revision received 26 July 2010 Accepted 15 September 2010 Available online 25 November 2010 *Corresponding editor*: Peter Crittenden

Keywords: Heritability Lichen Phytochemistry Populus angustifolia Structural equation model Xanthomendoza galericulata

### ABSTRACT

Lichens frequently exhibit preference for tree species, however, tree traits that influence preference also vary intraspecifically. We hypothesized that genetically-based trait variation within *Populus angustifolia* affects bark lichens. To test this hypothesis, we quantified the lichen *Xanthomendoza galericulata*, and factors that could influence its distribution, including photosynthetically active radiation, bark roughness, bark condensed tannins, bark nitrogen and bole circumference on replicated *P. angustifolia* genotypes in a common garden. Several key findings emerged: (1) Tree genotype explained one-third of the variation in *X. galericulata* cover (broad-sense heritability:  $H^2 = 0.32$ ); (2) Bark roughness, condensed tannins and bole circumference varied among tree genotypes ( $H^2 = 0.25-0.35$ ); (3) Structural equation modelling suggested that bark roughness is the genetically-based trait that positively influences *X. galericulata*, and that bark roughness is positively influence by bole circumference. This is the first study to link genetically-based trait variation in a foundation tree species to variation in the cover of a dominant lichen.

© 2010 Elsevier Ltd and The British Mycological Society. All rights reserved.

### Introduction

Lichens are composite organisms composed of a fungus with a green algal and/or cyanobacterial partner. Lichens colonize all major terrestrial substrata (e.g., rock, dead wood, living plants, soil) where they fill a diverse range of niches (Brodo 1973; Hale 1974). Due to their photosynthetic, and in some cases nitrogen-fixing, capabilities, they provide important energy and nutrient inputs into a variety of terrestrial ecosystems around the globe (Brodo *et al.* 2001). Lichens serve as food or habitat for organisms ranging from vertebrates to microarthropods (Maser *et al.* 1985; Meier *et al.* 2002). In addition to lichenized fungi, which represent more than one-fifth of the approximately 74 000 described fungal species (Hawksworth 2001), a diversity of nonlichenized fungal lineages have evolved to occupy the unique microhabitats of lichen thalli (Arnold *et al.* 2009). Because of their ubiquity, diverse and important ecological niches, and role as

<sup>\*</sup> Corresponding author. Department of Biological Sciences, Northern Arizona University, P.O. Box 5640 Flagstaff, AZ 86011-5640, USA. Tel.: +1 928 523 9138; fax: +1 928 523 7500.

E-mail address: ljl47@nau.edu (L.J. Lamit).

<sup>&</sup>lt;sup>1</sup> Colorado Plateau Research Station, P.O. Box 5614, ARD Building, Northern Arizona University, Flagstaff, AZ 86011, USA. 1754-5048/\$ – see front matter © 2010 Elsevier Ltd and The British Mycological Society. All rights reserved. doi:10.1016/j.funeco.2010.09.007

evolutionary cradles for other organisms, it is important to understand the factors that determine lichen distributions.

Lichens that live on or in the bark of trees are known to vary in their affinities for tree species (Culberson 1955; Adams & Risser 1971; Johansson & Ehrlén 2003). For example, six of 17 lichen species in a boreal forest ecosystem occurred exclusively on Populus tremula and were absent on an adjacent angiosperm and conifer tree species (Uliczka & Angelstam 1999). Variation in lichen abundances among different tree species is likely due in part to traits such as bark texture and chemistry, or environmental variables, such as light availability, that may be differentially influenced by tree species (Culberson 1955; Brodo 1973). Although there is much focus on patterns of lichen distributions among tree species, lichen abundances are also known to vary among individual trees within species (e.g., Gustafsson & Ericson 1995; Ellis & Coppins 2007; Boudreault et al. 2008). However, it is unknown how much intraspecific variation in tree traits such as bark texture, tree size, bark chemistry, and the lichens they influence, is due to genotypic differences among individual trees.

Many ecological systems are governed by foundation species that structure communities by creating locally stable conditions and modulating fundamental ecosystem processes (Dayton 1972; Ellison et al. 2005). Ecosystems are frequently defined by one or more foundation species that provide habitat for entire communities (Ellison et al. 2005; Whitham et al. 2006, 2008). A growing body of evidence indicates that genetically-based trait variation within foundation species of terrestrial and aquatic habitats affects the distributions of associated species, including taxa as diverse as foliar arthropods, gut flora, soil microbes, marine invertebrates and mycorrhizal fungi (Maddox & Root 1987; Zoetendal et al. 2001; Reusch et al. 2005; Schweitzer et al. 2008; Sthultz et al. 2009). These associated taxa can exhibit broad-sense (Fritz & Price 1988; Bailey et al. 2006) and narrow-sense (Maddox & Root 1987) heritabilities among plant genotypes. This body of research demonstrates that variation in traits of foundation species creates a range of ecologically and evolutionarily important genetically-based interactions among organisms that influence the distributions of a diverse array of taxa. Despite progress in this area of research, there is still little understanding about the influence of genetically-based trait variation within foundation species on associated organisms that are not dependent on the foundation species for energy, such as bark lichens and other epiphytic vegetation.

Lichens are sensitive to substratum characteristics (Brodo 1973) and frequently live in association with foundation species; we therefore predict that they should respond to trait variation among replicated genotypes of a foundation tree species. To test this prediction we examine the distribution of a dominant bark lichen, *Xanthomendoza galericulata*, on replicated genotypes of a foundation species, *Populus angustifolia* (narrowleaf cottonwood), using a common garden. The use of a common garden enabled us to control confounding effects of environment and tree age, in order to evaluate the strength of *P*. *angustifolia* genotype on *X. galericulata* distribution. *Populus angustifolia* is a widespread foundation species of mid and upper elevation interior western North American riparian habitat (Eckenwalder 1984). Genetically-based trait variation within *P. angustifolia* influences ecosystem processes and a phylogenetically diverse community of associated organisms; consequently, P. angustifolia is becoming a model species for community genetics research (Whitham et al. 2008). We focused on X. galericulata because it is a broadly distributed bark lichen in western North America (Lindblom 2006), that is dominant at our study site. Furthermore, preliminary sampling indicated that the cover of other bark lichen species correlated positively with X. galericulata cover, suggesting that X. galericulata distributions are indicative of broader lichen community patterns (Lau et al. 2010; L.J. Lamit unpublished data). Therefore, X. galericulata represents a useful taxon with which to begin evaluation of tree genotype effects on lichens, and epiphytic vegetation in general. We specifically hypothesized that X. galericulata cover differs among replicated P. angustifolia genotypes, and that variables that may influence X. galericulata, including tree traits and light availability (which may be affected by tree traits), also vary among P. angustifolia genotypes. We used structural equation modelling (SEM) to assess the hypothesis that genetically variable tree traits (e.g., bole circumference, bark roughness, and condensed tannins) influence X. galericulata cover, and may therefore be mechanistic links between X. galericulata and tree genotype.

### Methods

### Study system and sampling design

This study was conducted in a Populus common garden located at the Ogden Nature Center in Ogden, Utah, USA. The garden was planted in 1991 with trees propagated from cuttings collected randomly from nearby riparian stands along the Weber River, and was approximately 16 yr old during the time of this study. The garden included genotypes of P. angustifolia, P. fremontii and their natural hybrids planted in a randomized design to minimize environmental influences. We focused our study on 25 unique P. angustifolia genotypes, each of which was replicated two to nine times, for a total of 89 individual trees. Reanalysis of tree genotype data from Martinsen et al. (2001), based on 35 codominant restriction fragment length polymorphism markers, verified that these trees represent P. angustifolia genotypes with no significant introgression of P. fremontii alleles (M. Zinkgraf unpublished data). Soils in the garden were coarse-loams, common in low elevation riparian systems (Schweitzer et al. 2008). Understory vegetation was dominated by exotic and ruderal forbs and grasses (L.J. Lamit et al. unpublished).

Xanthomendoza galericulata cover was measured within a vertical quadrat, 10 cm wide by 1 m tall, which originated at ground level on the north side of each tree trunk. Lichen specimens were identified using published and unpublished keys, including Lindblom (2004, 2006), as well as through morphological comparison with specimens from Arizona State University, New York Botanical Garden, and the University of Colorado herbaria. We deposited representative specimens of X. galericulata from our study in the Deaver Herbarium at Northern Arizona University.

Many factors can influence bark lichens. We chose to focus on a small number of factors that we hypothesized to be important in our system and that may be influenced by tree genotype, including physical and chemical bark traits. Bark texture may affect the ability of lichen propagules to adhere and germinate on tree trunks, and may influence evaporation rates and moisture levels that influence lichen functioning (Brodo 1973; Palmqvist 2000). To quantify bark texture we made a dichotomous distinction between rough bark, which is furrowed and/or coarsely textured, and smooth bark, which is not furrowed or coarsely textured. Bark texture was measured in the same quadrats used for lichen quantification and expressed as a % cover of rough bark. Bark chemistry has many dimensions, but it was not within the scope of this study to measure all chemicals in bark. We focused on bark condensed tannins (CTs) because plant secondary compounds have antifungal properties (Grayer & Harborne 1994) and were hypothesized to influence epiphytic lichens (Williams & Sillett 2007). Furthermore, CTs have strong genetically-based influences on other organisms and processes within this system (Whitham et al. 2006, 2008). We also measured bark nitrogen (N) because Xanthomendoza and related genera are considered nitrophilic (Hale 1974) and N is also important to photosynthesis (Palmqvist 2000). We hypothesized that X. galericulata would respond positively to increases in bark N among genotypes. For CT and N analyses, at least four small pieces of lichen-free bark, up to 1 mm deep, were collected along the length of the outer edge of each lichen quadrat. Samples were flash frozen between blocks of dry ice, freeze-dried, ground in a Wiley mill using a 40-mesh screen, and then subsampled for CT and total N analysis. Condensed tannins were quantified using the acid butanol assay described by Porter et al. (1986) with purified P. angustifolia leaf CT as the standard. Total N was determined in a CE Elantech Flash EA1112 C:N analyzer (CE Elantech Inc, Lakewood, NJ) using atropine as a standard.

Two other variables that have been shown to be important to lichens were measured. Photosynthetically active radiation (PAR) is not a tree trait in itself but may be influenced by variation in tree traits, such as size, and is important for photosynthesis and thallus hydration (Palmqvist 2000). Photosynthetic active radiation was measured with a LI-COR LI-250A light meter between 11:30 am and 2:30 pm on June 2nd and 3rd, within 2 weeks after the summer solstice. Measurements were taken immediately adjacent to the north side of each tree trunk at 20, 40, 60 and 80 cm above the soil surface, and averaged per tree. Tree size may influence the other variables we measured and research in natural stands has found it to be an important correlate with lichens (Johansson & Ehrlén 2003; Boudreault et al. 2008). We used the circumference of the base of each tree's bole as an indicator of tree size instead of diameter at breast height because some trees had more than one trunk at breast height. It is important to note that because this study was conducted in a common garden, all trees were the same age and therefore differences in size among genotypes were primarily a function of genetics.

### Statistical analyses

Our first set of analyses was aimed at uncovering effects of *P. angustifolia* genotype on *X. galericulata* cover, as well as the measured tree traits and PAR. Restricted maximum likelihood (REML) was used to estimate broad-sense heritability  $(H^2)$ , representing the proportion of variation in a response variable

explained by differences among tree genotypes (Conner & Hartl 2004), and a likelihood ratio test was used to test for tree genotype as a predictor (Shaw 1987). For all analyses, data on X. galericulata cover and PAR were log transformed, data on bole basal circumference were square root transformed and data on bark CT were rank transformed. Analyses were conducted in **R** 2.8.1 (R Development Core Team 2008) using the package lme4.

We examined the relationships among X. galericulata cover and the variables that differed among tree genotypes - bole basal circumference, rough bark cover and bark CTs (see Results) - with structural equation modelling (SEM) in the program Amos 5 (SmallWaters Corp, Chicago, IL). Structural equation modelling combines path analysis and factor analysis to allow the user to analyze data as a system of interrelated variables (Grace 2006). We used SEM to identify potential mechanisms by which genetically-based tree traits influenced X. galericulata cover, and to factor out the effects of measurement error on our estimates of X. galericulata cover. Fig 1 outlines our hypothesis of the mechanisms linking tree genotype to its effects on tree traits and their subsequent influence on X. galericulata cover. We hypothesized that rough bark cover would positively affect the cover of X. galericulata, and bark CTs would have a negative effect on X. galericulata. We further hypothesized that rough bark cover would have an effect on bark CT due to potential differences in chemistry between rough and smooth barks. Furthermore, bark CT and roughness should be affected by a tree's basal circumference because of tradeoffs between tree growth and resource allocation to defensive chemistry (Stevens et al. 2007), and larger trees are likely to have greater cover of rough bark (L.J. Lamit personal observation). Finally, we hypothesized that variation among tree genotypes in these traits causes differences in X. galericulata cover among tree genotypes, however, due to low within-genotype replication we were unable to incorporate P. angustifolia genotype as a categorical variable into the SEM model. Therefore, our model was specifically focused on

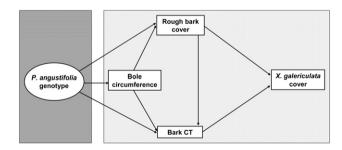


Fig 1 — Conceptual model outlining our hypothesis that Populus angustifolia genotype identity (dark grey box) influences the tree traits (arrows connecting dark grey box and light grey box), which then interact with each other and influence Xanthomendoza galericulata cover (light grey box). Heritability analyses show that these traits, and X. galericulata cover, vary among P. angustifolia genotypes (see results). We focus our structural equation modelling on understanding the interrelationships among the genetically-based variables in the right side of the diagram only (light grey box).

how the genetically-based tree traits interrelate and affect *X*. *galericulata* cover, but could not statistically link these traits to tree genotype within the SEM.

Measurement error for X. galericulata cover was accounted for in the SEM by representing actual X. galericulata cover as a latent variable (an unmeasured variable represented by at least one indicator) and adjusting its error variance (Grace 2006). Repeated measurements of X. galericulata cover were performed on 21 trees and used to calculate reliability of cover estimates. The reliability estimate was used to calculate the error variance term of the latent variable that represented the actual cover of X. galericulata (Grace 2006). Error variance calculations were conducted in **R** 2.8.1.

We arrived at our final SEM through a two-stage process. First, we ran the model and examined P-values associated with individual paths, removing statistically insignificant paths. Second, two model fit tests were performed and examined for consensus support. Maximum likelihood chisquare and root mean square error of approximation (RMSEA) tests were used to determine model fit (Grace 2006). P-values associated with both tests are the probabilities that the model fits the data, thus higher P-values are desirable.

### Results

### Lichen cover and tree traits among P. angustifolia genotypes

Xanthomendoza galericulata cover varied among P. angustifolia genotypes (Table 1; Fig 2). Broad-sense heritability estimates indicated that tree genotype explained 32 % of the variation in the cover of X. galericulata in the common garden. Mean X. galericulata cover ranged from nearly zero to approximately 40 % among genotypes (Fig 2). This consistent variation is strong evidence that the genetic identity of a tree influences a dominant lichen species intimately associated with its bark.

Of the four measured tree traits (i.e., bark N, bark CT, bole basal circumference, and bark roughness), three differed among tree genotypes, and PAR was not affected by *P. angustifolia* genotype (Table 1). Broad-sense heritability estimates indicated that 35% of the variance in rough bark cover was explained by genotype (range of genotype means = 14.5–65.5% cover), 31% of the variance in bark CT was explained by genotype (range of

Table 1 — Broad-sense heritability (H<sup>2</sup>) for Xanthomendoza galericulata cover, tree traits and photosynthetically active radiation among replicated Populus angustifolia genotypes, as well as the associated chi-square value and P-value for the log-likelihood ratio test

	H <sup>2</sup>	$\chi^2$	Р
Xanthomendoza galericulata (% cover)	0.32	9.92	0.002
Photosynthetically active radiation $(\text{umol s}^{-1} \text{ m}^{-2})$	0.00	0.00	1.000
Rough bark (% cover)	0.35	15.17	< 0.001
Bark condensed tannin concentration (% DW)	0.31	10.01	0.002
Bark nitrogen concentration (% DW)	0.03	0.15	0.704
Bole basal circumference (cm)	0.25	10.50	0.001

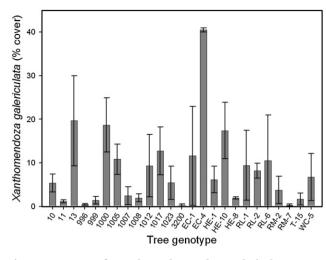


Fig 2 – Non-transformed Xanthomendoza galericulata cover (mean ± SEM) on replicated Populus angustifolia genotypes.

genotype means = 1.68-5.38 % dry weight), and 25 % of the variance in bole basal circumference was explained by tree genotype (range of genotype means = 48.26-309.88 cm) (Table 1). There was no evidence that bark N (total range = 0.39-1.30 % dry weight) or PAR (total range = 83.28-2103.28 umol s<sup>-1</sup> m<sup>-2</sup>) differed consistently among tree genotypes (Table 1) and therefore we excluded PAR and bark N from subsequent analyses.

### Linking genetically variable tree traits and lichens

Structural equation modelling identified tree traits that likely serve as mechanistic intermediates linking X. galericulata to P. angustifolia genotype (Fig 3). Before running the final model fit analyses, bark CT was removed from the model because the paths leading into bark CT from bole circumference and bark roughness, as well as the path leading from bark CT to X. galericulata cover, had path coefficients less than 0.15 and high P-values; furthermore, only 2 % of the variation in bark CT was explained (data not shown). The structure of the final model, which lacked bark CT, matched the empirical data (i.e., there was good model fit) and 64% of the variation in X. galericulata cover was explained by the final model (Fig 3). Factoring out measurement error greatly increased the model's ability to explain X. galericulata cover (Fig 3). Although our model fit tests indicate good model fit, due to post-hoc exploration, future studies are required to confirm our final model.

Our SEM suggested that the genetically-based trait (as determined by broad-sense heritability analyses) bark roughness had a strong effect on X. galericulata cover (Fig 3). The relationship between bark roughness and X. galericulata was positive, which supported our hypothesis that coarsely textured P. angustifolia bark facilitates X. galericulata establishment and growth. The cover of rough bark is in turn positively related to the genetically-based trait bole basal circumference, whose variation was not confounded by age in this study, supporting our hypothesis that larger trees of the same age tend to have rougher bark. This suggests that these

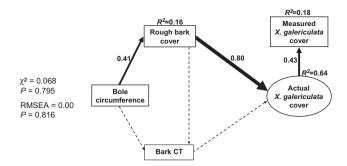


Fig 3 – The final structural equation model shows good fit with the data, and links Xanthomendoza galericulata cover to the genetically-based traits, bole basal circumference and bark roughness. This lends support to the hypothesis that bark roughness, partially through the influence of bole basal circumference on bark roughness, may be the genetically-based trait linking Populus angustifolia genotype to X. galericulata cover. Rectangles represent measured variables, the oval represents an unmeasured latent variable, arrows represent hypothesized causal influences, and dotted arrows represent non-influential paths absent from the final model. Numbers associated with arrows are standardized path coefficients and indicate the strength of each relationship. Path arrow widths are scaled to reflect values of associated path coefficients. The model fit statistics associated with the maximum likelihood chi-square and Root Mean Square Error of Approximation (RMSEA) tests are presented on the left side of the figure.

two genetically-based tree traits interact to influence the quantity of X. galericulata on a tree's trunk.

### Discussion

### Patterns and mechanisms: linking lichen cover to tree genetics

For the first time, we show that a dominant bark lichen is influenced by genetically-based trait variation in a foundation tree species (Figs 2 and 3; Table 1). Broad-sense heritability estimates indicate that differences among tree genotypes explain one-third ( $H^2 = 0.32$ ) of the variation in X. galericulata cover (Table 1). To our knowledge, lichen abundances have previously been shown to differ only among tree species and not among tree genotypes. For example, Culberson (1955) concluded that within the floristic region of northern Wisconsin, USA, tree species is the most important factor influencing the distribution of epiphytic vegetation (including lichens) on tree bark. If sensitivity to fine-scale geneticallybased trait variation is common, studies that do not incorporate genotype may be missing important ecological patterns. This is supported by Crutsinger et al. (2006), who showed that the effect size of patch level genotypic diversity in Solidago altissima on associated arthropods is comparable to the effect size of plant species diversity in a grassland ecosystem.

Bark roughness varies among P. angustifolia genotypes and is strongly positively correlated with X. galericulata cover (Table 1, Fig 3). Bark texture may affect the ability of lichen propagules to settle on a tree during dispersal, or influence propagule germination and thallus growth by altering evaporation and available moisture (Brodo 1973). Bark texture, and other physical bark traits, likely have important influences on patterns of lichen specificity among tree species (Brodo 1973; Uliczka & Angelstam 1999; Williams & Sillett 2007), and are also linked to variation in lichen distributions among individuals within tree species growing in natural stands (Ellis & Coppins 2007; Boudreault et al. 2008). Here we have shown that intraspecific variation in bark roughness has a genetic basis and is in-part influenced by differences in growth rate among genotypes (as indicated by differences in bole basal circumference), suggesting that of the measured predictors, bark roughness is the most likely mechanistic link between X. galericulata and tree genotype. However, bark roughness may also correlate with other characteristics of bark relevant to lichens, including exchangeable cations and pH, and future research should explore more traits.

The other variables measured are not good candidates as mechanisms linking tree genotype and *X. galericulata*. Bark N and PAR do not vary consistently among *P. angustifolia* genotypes (Table 1), and we therefore did not include them in further analyses. Bark CTs vary among *P. angustifolia* genotypes (Table 1), however SEM indicated that bark CTs have no influence on *X. galericulata* cover. We originally hypothesized that bark CTs should adversely affect *X. galericulata* because many plant secondary chemicals have antifungal properties (Grayer & Harborne 1994). Although this hypothesis was not supported, bark CTs may influence other lichen species and relationships between lichens and plant secondary chemistry deserve further investigation.

#### Trophic relations and tree genetics

We have shown that a primary producer is sensitive to intraspecific genetically-based trait variation of a foundation tree species. Many studies have shown that organisms such as plant associated arthropods (e.g., Maddox & Root 1987; Bailey et al. 2006), and in some cases nonlichenized fungi (e.g., Elamo et al. 1999; Sthultz et al. 2009), respond to genetic variation in foundation species. However, in most cases these organisms are intimately dependent upon the foundation species for energy, while lichens are not. This key difference creates a fundamentally different relationship between trees and lichens, and illustrates the point that effects of quantitative trait variation in a foundation species can extend to associated primary producers. If shown to commonly occur, this may have important implications for energy flow, community dynamics and succession (e.g., Proffitt et al. 2005; Crutsinger et al. 2008; Lau et al. 2010).

The effect of variation in genetically-based plant traits on associated organisms can cascade to higher trophic levels (Bailey *et al.* 2006) and this may be true for lichens as well. We examine the overall effects of tree genetics on lichens without focusing on potential changes in the dynamics occurring between the mycobiont and photobiont. Genetic effects on lichen photobionts may cascade to mycobionts. Examining the relative abundance or biomass of photobiont to mycobiont in future studies may uncover hidden trophic interactions within the lichen thallus that are affected by tree genetics. Other organisms, including microarthropods, and lichenicolous and endolichenic fungi, that consume energy fixed by lichen photobionts (Meier *et al.* 2002; Arnold *et al.* 2009), may also be affected by variation in lichen abundance or the relative biomasses of the photobiont and mycobiont in a thallus.

### Implications for evolution and conservation

Genetically-based variation within species is necessary for evolution by natural selection to occur (Conner & Hartl 2004), and here we have shown that X. galericulata is sensitive enough to variation within a foundation species to show measurable broad-sense heritability among tree genotypes. We hypothesized that the relationship between X. galericulata and their P. angustifolia substrata is asymmetrical. There is probably little or no direct selective pressure on the trees for more or less lichen cover. However, P. angustifolia traits that influence lichens may have important functions besides their influence on X. galericulata or may be genetically linked to other important traits. If there is selection on these P. angustifolia traits, X. galericulata may be affected by evolutionary processes occurring within P. angustifolia. This possibility highlights the importance of incorporating an evolutionary perspective into community ecology (Whitham et al. 2006, 2008).

The question remains whether the influence of Populus genetic variation on lichens is strong enough to influence lichen evolution. Xanthomendoza galericulata colonizes a range of tree species, and results from studies of genetic differentiation of widely distributed lichen taxa on more broad scales of substratum (e.g., rock vs bark, among tree species) are mixed (Lindblom & Ekman 2006; Werth & Sork 2008; Mattsson et al. 2009). Therefore, X. galericulata may or may not have an evolutionary response to fine-scale trait differences among P. angustifolia genotypes. However, in some ecosystems Populus spp. harbour unique and rare lichen species that do not tend to associate with other tree species (e.g., Uliczka & Angelstam 1999; Hedenås & Ericson 2003). The mycobionts or photobionts of lichens specialized on Populus may show strong responses to differences among tree genotypes and experience sustained effects of selection by Populus genotypes. Although we are unaware of any studies that document adaptive genetic differentiation among lichens on individual tree genotypes, recent studies by Evans et al. (2008) have experimentally demonstrated such adaptive differentiation with the specialized gall-forming mite, Aceria parapopuli, on Populus.

Conservation goals frequently focus on rare species. However, to sustain the ecological integrity and evolutionary processes in ecosystems, the importance of conserving foundation species, which are often common, is becoming increasingly apparent (Ellison *et al.* 2005; Whitham *et al.* 2006). Our study, in conjunction with others, points to the need to preserve genetic diversity within foundation species because organisms as seemingly uncoupled from them as lichens are affected by their genetics.

### Acknowledgements

We thank L.L. St. Clair for assistance with lichen identification and the Ogden Nature Center for support of our common garden and field housing facilities. We also thank T. Wojtowicz, S.M. Shuster, C.M. Pace, and the Gehring lab group for technical assistance and comments on this manuscript. This research was supported by a National Science Foundation Frontiers in Integrative Biological Research grant (DEB-0425908) to the Cottonwood Ecology Group and an Integrative Graduate Education and Research Traineeship to L.J. Lamit.

### REFERENCES

- Adams DB, Risser PG, 1971. Some factors influencing the frequency of bark lichens in north central Oklahoma. *American Journal of Botany* **58**: 752–757.
- Arnold AE, Miadlikowska J, Higgins KL, Sarvate SD, Gugger P, Way A, Hofstetter V, Kauff F, Lutzoni F, 2009. Leaves and lichens are cradles of fungal diversification. Systematic Biology 58: 283–297.
- Bailey JK, Wooley SC, Lindroth RL, Whitham TG, 2006. Importance of species interactions to community heritability: a genetic basis to trophic-level interactions. Ecology Letters 9: 78–85.
- Boudreault C, Coxson DS, Vincent E, Bergeron Y, Marsh J, 2008. Variation in epiphytic lichen and bryophyte composition and diversity along a gradient of productivity in Populus tremuloides stands of northeastern British Columbia, Canada. Ecoscience **15**: 101–112.
- Brodo IM, 1973. Substrate ecology. In: Ahmadjian V, Hale M (eds), The Lichens. Academic Press, New York, pp. 401–440.
- Brodo IM, Sharnoff SD, Sharnoff S, 2001. Lichens of North America. Yale University Press, New Haven, CT, USA.
- Conner JK, Hartl DL, 2004. A Primer of Ecological Genetics. Sinauer Associates, Sunderland, MA, USA.
- Crutsinger GM, Collins MD, Fordyce JA, Gompert Z, Nice CC, Sanders NJ, 2006. Plant genotypic diversity predicts community structure and governs an ecosystem process. *Science* **313**: 966–968.
- Crutsinger GM, Souza L, Sanders NJ, 2008. Intraspecific diversity and dominant genotypes resist plant invasion. Ecology Letters 11: 16–23.
- Culberson WL, 1955. The corticolous communities of lichens and bryophytes in the upland forests of northern Wisconsin. Ecological Monographs **25**: 215–231.
- Dayton PK, 1972. Toward an understanding of community resilience and the potential effects of enrichments to the benthos at McMurdo sound, Antarctica. In: Parker BC (ed), Proceedings of the Colloquium on Conservation Problems in Antarctica. Allen Press, Lawrence, Kansas, pp. 81–96.
- Eckenwalder JE, 1984. Natural intersectional hybridization between North American species of Populus (Salicaceae) in sections Aigeiros and Tacamahaca. II. Taxonomy. Canadian Journal of Botany **62**: 325–335.
- Elamo P, Helander ML, Saloniemi I, Neuvonen S, 1999. Birch family and environmental conditions affect endophytic fungi in leaves. Oecologia 118: 151–156.
- Ellis CJ, Coppins BJ, 2007. Reproductive strategy and the compositional dynamics of crustose lichen communities on aspen (*Populus tremula L.*) in Scotland. *The Lichenologist* **39**: 377–391.
- Ellison AM, Bank MS, Clinton BD, Colburn EA, Elliott K, Ford CR, Foster DR, Kloeppel BD, Knoepp JD, Lovett GM, Mohan J, Orwig DA, Rodenhouse NL, Sobczak WV, Stinson KA, Stone JK,

Swan SM, Thompson J, Von Holle B, Webster JR, 2005. Loss of foundation species: consequences for the structure and dynamics of forested ecosystems. Frontiers in Ecology and the Environment **3**: 479–486.

- Evans LM, Allan GJ, Shuster SM, Woolbright SA, Whitham TG, 2008. Tree hybridization and genotypic variation drive cryptic speciation of a specialist mite herbivore. Evolution 62: 3027–3040.
- Fritz RS, Price PW, 1988. Genetic variation among plants and insect community structure: willows and sawflies. *Ecology* 69: 845–856.
- Grace JB, 2006. Structural Equation Modelling in Natural Systems. Cambridge University Press, Cambridge, UK.
- Grayer JR, Harborne JB, 1994. A survey of antifungal compounds from higher plants. Phytochemistry **37**: 19–42.
- Gustafsson L, Ericson I, 1995. Factors of importance for the epiphytic vegetation of aspen Populus tremula with special emphasis on bark chemistry and soil chemistry. *Journal of Applied Ecology* **32**: 412–424.
- Hale ME, 1974. The Biology of Lichens. American Elsevier Publishing, New York.
- Hawksworth DL, 2001. The magnitude of fungal diversity: the 1.5 million species estimate revisited. Mycological Research 105: 1422–1432.
- Hedenås H, Ericson L, 2003. Response of epiphytic lichens on Populus tremula in a selective cutting experiment. Ecological Applications 13: 1124–1134.
- Johansson P, Ehrlén J, 2003. Influence of habitat quality, quantity and isolation on the distribution and abundance of two epiphytic lichens. *Journal of Ecology* **91**: 213–221.
- Lau MK, Whitham TG, Lamit LJ, Johnson NC, 2010. Ecological and evolutionary interaction network exploration: addressing the complexity of biological interactions in natural systems with community genetics and statistics. *Journal of Integrated Field Science* 7: 17–25.
- Lindblom L, 2004. Xanthomendoza. In: Nash III, TH, Ryan BD, Diederich P, Gries C, Bungartz F (eds), The Lichen Flora of the Greater Sonoran Desert Region, vol. 2. Lichens Unlimited, Arizona State University, Tempe, USA, pp. 561–566.
- Lindblom L, 2006. Xanthomendoza galericulata, a new sorediate lichen species, with notes on similar species in North America. The Bryologist 109: 1–8.
- Lindblom L, Ekman S, 2006. Genetic variation and population differentiation in the lichen-forming ascomycete Xanthoria parietina on the island Storfosna, central Norway. Molecular Ecology 15: 1545–1559.
- Maddox GD, Root RB, 1987. Resistance to sixteen diverse species of herbivorous insects within a population of goldenrod, Solidago altissima: genetic variation and heritability. Oecologia **72**: 8–14.
- Martinsen GD, Whitham TG, Turek RJ, Keim P, 2001. Hybrid populations selectively filter gene introgression between species. Evolution **55**: 1325–1335.
- Maser Z, Maser C, Trappe JM, 1985. Food habits of the northern flying squirrel (Glaucomys sabrinus) in Oregon. Canadian Journal of Zoology **63**: 1084–1088.
- Mattsson J-E, Hansson A-C, Lindblom L, 2009. Genetic variation in relation to substratum preferences of Hypogymnia physodes. The Lichenologist 41: 547–555.

- Meier FA, Scherrer S, Honegger R, 2002. Faecal pellets of lichenivorous mites contain viable cells of the lichen-forming ascomycete Xanthoria parietina and its green algal photobiont, Trebouxia arboricola. Biological Journal of the Linnean Society 72: 259–268.
- Palmqvist K, 2000. Carbon economy of lichens. New Phytologist 148: 11–36.
- Porter LJ, Hirstich LN, Chan BG, 1986. The conversion of procyanidins and prodelphinidins to cyanidin and delphinidin. Phytochemistry 25: 223–230.
- Proffitt CE, Chiasson RL, Owens AB, Edwards KR, Travis SE, 2005. Spartina alterniflora genotype influences facilitation and suppression of high marsh species colonizing an early successional salt marsh. Journal of Ecology 93: 404–416.
- R Development Core Team, 2008. R: a language and environment for statistical computing. R Foundation for Statistical Computing, Vienna, Austria, ISBN 3-900051-07-0. http://www.R-project.org (accessed 28.02.10).
- Reusch TBH, Ehlers A, Hämmerli A, Worm B, 2005. Ecosystem recovery after climatic extremes enhanced by genotypic diversity. Proceedings of the National Academy of Sciences of the United States of the America **102**: 2826–2831.
- Schweitzer JA, Bailey JK, Fischer DG, LeRoy CJ, Lonsdorf EV, Whitham TG, Hart SC, 2008. Plant-soil microorganism interactions: A heritable relationship between plant genotype and associated soil microorganisms. Ecology 89: 773–781.
- Shaw RG, 1987. Maximum-likelihood approaches applied to quantitative genetics of natural populations. *Evolution* **41**: 812–826.
- Sthultz CM, Whitham TG, Kennedy K, Deckert R, Gehring CA, 2009. Genetically-based susceptibility to herbivory influences the ectomycorrhizal fungal communities of a foundation tree species. *New Phytologist* **184**: 657–667.
- Stevens MT, Waller DM, Lindroth RL, 2007. Resistance and tolerance in *Populus tremuloides*: genetic variation, costs, and environmental dependency. *Evolutionary Ecology* **21**: 829–847.
- Uliczka H, Angelstam P, 1999. Occurrence of epiphytic macrolichens in relation to tree species and age in managed boreal forest. *Ecography* **22**: 396–405.
- Werth S, Sork VL, 2008. Local genetic structure in a North American epiphytic lichen, Ramalina menziesii (Ramalinaceae). American Journal of Botany 95: 568–576.
- Whitham TG, Bailey JK, Schweitzer JA, Shuster SM, Bangert RK, LeRoy CJ, Lonsdorf EV, Allan GJ, DiFazio SP, Potts BM, Fischer DG, Gehring CA, Lindroth RL, Marks JC, Hart SC, Wimp GM, Wooley SC, 2006. A framework for community and ecosystem genetics: from genes to ecosystems. *Nature Reviews Genetics* 7: 510–523.
- Whitham TG, DiFazio SP, Schweitzer JA, Shuster SM, Allan GJ, Bailey JK, Woolbright SA, 2008. Extending genomics to natural communities and ecosystems. *Science* **320**: 492–495.
- Williams CB, Sillett SC, 2007. Epiphyte communities on redwood (Sequoia sempervirens) in northwestern California. The Bryologist 110: 420–452.
- Zoetendal EG, Akkermans ADL, Akkermans-van Vliet WM, Arjan J, de Visser GM, de Vos WM, 2001. The host genotype affects the bacterial community in the human gastrointestinal tract. Microbial Ecology in Health and Disease **13**: 129–134.